UNIVERSITY of

WASHINGTON

> 60s -

< 10s —

AuroraCap: Efficient, Performant Video Detailed Captioning and a New Benchmark

Wenhao Chai^{1,2} Enxin Song* Yilun Du⁴ Chenlin Meng^{2,3} Vashisht Madhavan² Omer Bar-Tal² Jeng-Neng Hwang¹ Saining Xie⁵ Christopher D. Manning³

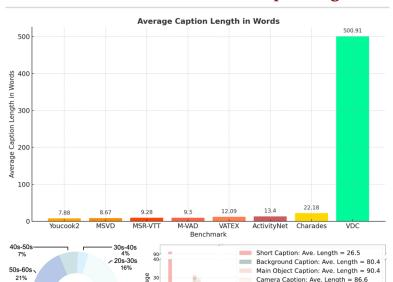
University

Detailed Caption: Ave. Length = 500.9

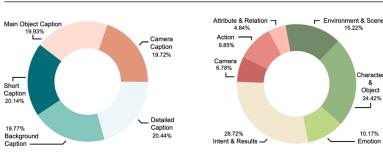
Caption Length (words)

¹University of Washington ²Pika Labs ³Stanford University ⁴Harvard University ⁵New York University

New Task! Video Detailed Captioning



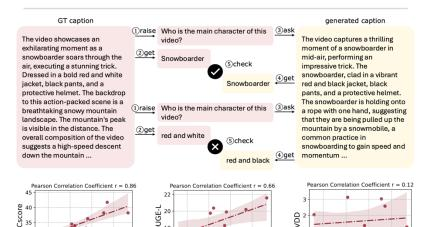
Video Source	# Sample	Proportion	Duration (sec.)	Ave. Length (sec.)	Ave. # Keyframe
Panda-70M (Chen et al., 2024e)	229	22.25%	5,714	24.95	7.18
Ego4D (Grauman et al., 2022)	196	19.05%	10,935	55.79	19.46
Mixkit (Mixkit, 2024)	197	19.14%	3,261	16.55	6.58
Pixabay (Pixabay, 2024)	199	19.34%	4,748	23.86	8.99
Pexels (Pexels, 2024)	208	20.21%	4,343	20.88	7.99
Total	1,027	_	29,001	28.18	10.43



VDC Benchmark



VDCscore



1000 1100 1200

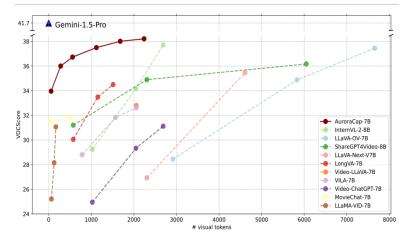
1000 1100 1200

Elo Score

1000 1100 1200

Elo Score

AuroraCap Model



Powered by Token Merging

More than a thousand tokens per second — do we really need that many visual tokens to understand videos? NO! We need only few.



